

A Field-guide for Hunters, Trappers, Anglers and Biologists

General contacts:

Public Health Agency of Canada www.phac-aspc.gc.ca

Environment Canada, Canadian Wildlife Service www.cws-scf.ec.gc.ca

Canadian Food Inspection Agency (CFIA) www.inspection.gc.ca

Provincial and Territorial (British
Columbia, Alberta, Saskatchewan, Manitoba,
Yukon) contacts can be found at the back of this
book

A note on filter masks:

 Appropriate well-fitting masks for respiratory (breathing) protection against airborne bacteria and viruses include NIOSH-approved certified filters (e.g. N95 masks)



- Note: dust masks for insulating or painting DO NOT protect against most airborne bacteria and viruses
- Appropriate filter masks can be bought at most safety supply stores and some hardware & home building outlets
- For more information on special precautions and proper use, see your local public health unit or Workers Compensation Board (WCB)

Diseases You Can Get From Wildlife: Western Canada

WILD GAME AND FISH MAY CARRY DISEASES
THAT CAN BE TRANSMITTED TO PEOPLE

DISEASE TRANSMISSION TO PEOPLE CAN BE PREVENTED
BY FOLLOWING THE GUIDELINES PROVIDED IN THIS
PAMPHLET

WITH THE USE OF PROPER PRECAUTIONS, YOUR CHANCE OF INFECTION IS VERY LOW

IF YOU HAVE ANY QUESTIONS OR ISSUES WITH AN ANIMAL YOU HAVE HARVESTED,
OR HAVE FOUND DEAD, SICK OR INJURED,
CONTACT THE LOCAL OFFICE OF THE:

- BRITISH COLUMBIA MINISTRY OF ENVIRONMENT
 - ALBERTA FISH & WILDLIFE DIVISION
 - SASKATCHEWAN WILDLIFE
 - MANITOBA CONSERVATION
 - ENVIRONMENT YUKON



Table of Contents

Top 10 Safety Tips

p. 4-5

General Information

p. 6-15

Field Dressing Food-borne Diseases Insect-borne Diseases Water-borne Diseases

Additional Diseases

- Abscesses
- Hantavirus
- Bird Flu
- Filarial Worms
- Raccoon Roundworm

Specific Diseases

p. 16-53

Anisakiasis

Anthrax

Chronic Wasting Disease

Diphyllobothriasis Giant Liver Fluke

Hydatid Disease

Leptospirosis

Moose Measles

Orf

Papillomas (warts)

Plaque

Rabies

Ringworm

Sarcocystis

Sarcoptic Mange Seroma (hydrocyst)

Trichinellosis

Tuberculosis

Tularemia

Legend

Can I still use the animal?



Yes - Doesn't look nice



Yes - Take safety precautions



No - Contact the local wildlife agency office

How bad can it get?



Safety Symbols

Wash Hands Wear Gloves Wear Mask







Safe to Eat:

Yes No











Safe for Pets:







Top 10 Tips ~

1) Cook all Meat

- Thoroughly cook game meat & fish to recommended temperatures
- · Never eat raw or undercooked meat
- Caution: Freezing, microwaving or smoking MAY NOT KILL all the bacteria, viruses or parasites

2) Wash Your Hands

- · Use soap and water:
 - After handling game & fish
 - After using the bathroom
 - Before eating or handling food

$oldsymbol{3})$ Drink Safe Water

- · Pack it in, OR
- · Boil it first, OR
- Use an approved water purifier or filter

4) Safe Field Dressing

- Keep it CLEAN, COOL & SAFE (pg 6)
 - Protect meat from intestinal contents
 - Follow safe meat-handling practises (pg 7)

5) Bush Bathroom

- · Bury your wastes away from water
- Don't touch animal waste

6) Not Your Kill? Leave it Alone!

- Stay away from sick or dead animals
 & contact the local wildlife agency office
- Avoid rodents where possible & use caution if trapping beaver / muskrat

7) Keep Bugs Off

- Wear long pants & long-sleeved shirts
- · Wear light coloured clothing
- Use insect repellents (with DEET)

8) First Aid

- Clean cuts / wounds with soap & water
- Consult your doctor, and explain that you had contact with wildlife

9) Play it Safe

- Wear reflective clothing
- · Don't mix guns and alcohol
- Drive safely
- Use sunscreen

10) Not Feeling Well?

- Consult your doctor if you are ill and have recently eaten, or had contact with, wild animals or fish
- Tell your doctor about your recent activities with wildlife

Safe Field Dressing ~

Things that spoil meat

- · Poor shot / arrow placement
- Improper field-dressing or careless butchering
- · Dragging a dressed carcass
- · Hanging or aging the carcass for too long
- · High temperatures during aging

Why prevent meat spoilage?

- · To reduce the risk of illness
- · Properly dressed & aged meat tastes better

Keep it CLEAN Prevent bacterial contamination

- · Water, mud, soil and leaves carry bacteria
 - Butcher animal in cleanest area possible
 - Keep carcass covered when transporting
- Prevent bacterial-related spoilage:
 - Wash your hands
 - Always use clean equipment and knives
 - Avoid contact between clothes & carcass
 - Clothes can carry bacteria
 - · Wash clothes when you get home
 - Wear disposable gloves

Wash equipment that cuts into intestines

 Before you butcher the carcass, clean off hair, dirt and other debris

~ Prevent Meat Spoilage

Keep it COOL Prevent bacterial growth

- · Spoilage results from bacterial growth
- Spoilage and disease are affected by TIME & TEMPERATURE
- Field dress & skin the animal as soon as possible - fur may protect the carcass, but can also prevent proper cooling!

The warmer the temperature, the faster the spoilage

Keep it SAFE

- Protect meat from intestinal contents; they contain bacteria & parasites
 - Wash knives frequently
 - Trim contaminated meat
 - Cook well
- · Label meat packages with the date to:
 - Select specific cuts for cooking
 - Freeze for up to 12 months for best quality
- When in the kitchen or campsite:
 - Clean hands, cooking utensils and surfaces
 - Separate raw meat from ready-to-eat foods
 - Cook to recommended temperatures to kill bacteria, viruses and parasites
 - Refrigerate promptly to slow bacterial growth

Food-Borne Diseases ~

Fecal contamination

- Bacteria, viruses and parasites live and grow in the intestines of animals
- They can contaminate hands, meat & utensils and can cause illness if eaten
- This is sometimes called FOOD POISONING

Examples

- Salmonella
- E. coli

Toxoplasmosis

How can I get sick?

- · Eating raw or undercooked meat
- Improper food PREPARATION & COOKING
- · Contaminating cooked food with:
 - Raw or undercooked meat
 - Dirty hands & utensils
 - Dirty food preparation surfaces

Beware: Some food-borne diseases can be transmitted from person to person

How can I protect myself?

Cook meat to recommended temperatures



Beware: Freezing may not kill all harmful bacteria, viruses or parasites

~ Make Your Food Safe to Eat

- Wash your hands with soap and water
 - After using the bathroom
 - After handling carcasses, live animals or their feces
 - Before eating or handling food
- · Properly store meat
 - Refrigerate
 - Freeze when storage for more than 2 days is required
 - Thaw meat in the fridge and not on the counter
- Cook in a clean area
 - Scrub surfaces, utensils and cooking equipment with soap and water before and after food preparation

Not feeling well?

- Recognize common symptoms of foodborne disease:
 - Diarrhea Fever
 - Nausea Weakness
 - Vomiting Stomach pain
- Contact your doctor if you become ill after eating raw or undercooked meat
- Tell your doctor what you hunted & ate

Insect-Borne Diseases ~

Ticks/Insects that can carry disease



Examples

- Lyme Disease
- Ehrlichiosis
- Babesiosis
- Rocky Mountain Spotted Fever
- West Nile Virus (WNv)

► How can I get sick?

 You get bitten by an infected tick, flea or mosquito

How bad can it get?

 Symptoms can range from mild illness a hospitalization adeath

► How can I protect myself?

- Prevent TICK bites
 - Walk on cleared trails
 - Wear a hat, long sleeves & pants, and light coloured clothing
 - Tuck pant legs into socks or boots
 - Use insect repellents (with DEET) on clothing and exposed skin

Inspect clothes, skin and pets for ticks Remove whole tick by grasping as close to the tick's head as possible Slowly pull tick straight out

~ Prevent Insects from Biting You

Try not to squeeze the tick as you remove it Keep the tick, show it to your doctor

- Prevent MOSQUITO bites
 - Wear light coloured, long-sleeved clothing
 - Use insect repellents (with DEET)

Beware: Mosquitoes are most active at dusk and dawn - take precautions!

Not feeling well?

- · Initial symptoms may be mild & include:
 - Fever

- Chills

- Nausea

- Sweats

- Vomiting

- Sore throat
- HeadacheMuscle pains
- Cough - Rash

- Fatique
- More serious conditions can develop, and include the sudden onset of:
 - Chest pain
 - Muscle pain
 - Stomach pain
 - Loss of appetite and / or weight
- Consult your doctor if you have any of these symptoms up to 2 months after exposure to ticks, fleas or mosquitoes

Water-Borne Diseases ~

Background

- Water (especially from streams, rivers, ponds and lakes) can contain harmful bacteria, viruses and parasites
- You may become ill after drinking water from these sources

Examples

- Beaver Fever (Giardiasis)
- Cryptosporidiosis



How can I get sick?

Drinking water contaminated with animal or human feces

How can I protect myself?

- Bring safe or bottled water
- Boil all stream, river and lake water at a rolling boil for at least three minutes before using it for:
 - Drinking
 - Preparing food
 - · Brushing your teeth

Beware: Chemical disinfection & filters may not kill all bacteria, viruses or parasites

 Avoid swallowing the water when swimming in streams, rivers and lakes

~ Make Your Drinking Water Safe

- Protect water sources:
 - Bury your wastes far away from any water

Not feeling well?

- Recognize common symptoms of waterborne disease:
 - Diarrhea Stomach cramps
 - NauseaFatiqueWeight loss
 - Chills Fever
- · If you develop symptoms:
 - Drink plenty of safe water
 - Use oral rehydration salts
 - Contact your doctor as soon as possible
 - Tell your doctor that you may have swallowed contaminated water

Beware: Some water-borne diseases can be transmitted from person to person

$oldsymbol{A}$ dditional $oldsymbol{D}$ iseases \sim

Abscesses

- Pus & bacteria-filled lumps found within animal tissues, usually during butchering
 - Most animals appear to be healthy
- If there is only one abscess, trim away and discard the affected meat
- If multiple abscesses are found, it is safer not to eat the animal

NEVER cut into abscesses or eat meat containing abscesses

Hantavirus

- · A rare & potentially fatal virus in wild mice
- You may contract it by breathing virus carried on dust particles from mouse feces, dried urine or nesting materials
 - Rodent-proof your home / cabin
 - Avoid contact with rodents & their feces
 - Wear a protective mask when you work in enclosed spaces where rodents live

For additional details on safe clean-up, see 'Diseases & Conditions' at www.bccdc.ca

Bird Flu (Avian Influenza)

- Some forms of bird flu can be transmitted to people
- Contact local health services in your province for public health updates

~ That you Should Know About

- Wild birds can carry bird flu but rarely get sick
- Practise proper hygiene when butchering birds - wear gloves & wash hands

Avoid handling sick or already dead wild birds

Filarial Worms (Dirofilaria)

- Long, white & slender roundworms found under the skin of black bears
- · Black flies spread these worms to new hosts
- Although rare, people bitten by an infected black fly can become ill
- Worms in bears DO NOT infect people

Filarial worms may be seen during the butchering of bears. Always cook bear meat

Raccoon Roundworm (Baylisascaris)

- · Found in raccoon intestines
- People can be exposed by ingesting roundworm eggs - take precautions
- Practise proper hygiene and wear protective clothing (gloves and coveralls) when skinning raccoons
- · Disinfect your work space
- · Health effects in people may include:
 - Skin irritation Brain damage
 - Eye damage Death is rare

Anisakiasis



Commonly infected wildlife



Is this animal infected?

- · Affected marine fish have worms that are:
 - Often free in the fish's body cavity
 - 1.8 to 3.6 cm long, and < 1 cm wide
 - White in colour
 - Often in the shape of a "watch-spring" coil



Can I get it?

- Yes
 - By consuming raw or undercooked fish
 - Caution: some people may develop allergic reactions after eating these worms

How bad can it get?



Beware: May require medical attention

- Gut & process the fish immediately to stop worms moving into the muscle
- Kill worms in the muscle:
 - Cook fish to 63⁰ C for 10 min. OR
 - Freeze at -25⁰ C for 7 days, especially when the fish will be prepared for sushi



Symptoms in people

- · Occur within hours of eating infected fish
 - Severe stomach pain
 - Nausea and vomiting
- Worms may enter the intestine 1-2 weeks after infection
 - Surgical removal may be necessary if worms burrow into the intestinal wall
 - Worms are occasionally coughed up
- Seek medical advice if you become ill after eating raw or undercooked fish

Safe for pets?

- · Yes, if the fish is well cooked
- Worms cannot survive in pets for very long



What causes it?

- A roundworm called Anisakis simplex
- Commonly known as herring worm

Anthrax



Commonly infected wildlife



Is this animal infected?

- Living animals may be slow, weak, disoriented & dead within hours to days
- Dead animals bloat and decompose quickly
- There may be a bloody discharge from the mouth, nose & anus



Can I get it?

- · YES!
 - Through cuts, open sores and scratches
 - Inhaling spores from contaminated materials, such as dust and grass
 - Eating undercooked meat

How bad can it get?



- Animals suspected of having anthrax.
 - DO NOT TOUCH or EAT!
 - Wear a proper filter mask
 - Contact the local wildlife agency, Public Health Unit or CFIA





Symptoms in people

- · Cutaneous (skin) anthrax:
 - Most common type of anthrax infection in people
 - Small painless sore

 blister
 - ulcer with a black centre
 - Identify early
 - Treat with antibiotics
- · Inhalation (lungs) anthrax:
 - Fever, sore throat, general ill-feeling
 - Cough, shortness of breath, chest pain
 - Breathing difficulties

 death
- · Gastrointestinal (digestive) anthrax:
 - Fever, loss of appetite, vomiting, diarrhea, stomach pain

Safe for pets?

· NO! Carcasses should not be opened or cut into

What causes it?

- · Toxins from the bacteria Bacillus anthracis
- Anthrax has been reported in wood bison in the Northwest Territories and Alberta and plains bison from the Prairies



CWD (Chronic Wasting Disease)



Commonly infected wildlife



Is this animal infected?

- CWD is a slowly progressing disease
- Animals can appear healthy for many years before they show symptoms:
 - Lack of coordination & paralysis
 - Excess salivation, difficulty swallowing, unusual behaviour & weight loss



Can I get it?

 No evidence at the present time that people can get CWD

How bad can it get?

As of 2011, CWD has not been found to infect people

- Animals that have CWD should not be eaten
- Avoid eating brain and spinal cord from any cervid that has not been tested for CWD
- CWD has been found in eastern Alberta and Saskatchewan, but not in British Columbia, manitoba or the Yukon
- All emaciated deer, moose, elk & caribou should be tested for CWD
 - Contact the closest local wildlife agency

Symptoms in people

• CWD is not known to infect people

Safe for pets?

 Animals that have CWD should not be fed to pets



What causes it?

- An abnormal protein called a prion
- Other prion diseases include:
 - BSE (or Mad Cow Disease) in cattle
 - CJD (Creutzfeldt-Jakob Disease) in people
 - Scrapie in sheep

Diphyllobothriasis



Commonly infected wildlife



Is this animal infected?

- Many species of fresh water fish and salmon can be infected
- Affected animals have worms that may be coiled in the muscles, or in cysts within the internal organs
- · Worms vary in length (from a few mm to cm)



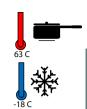
Can I get it?

- Yes
 - By consuming raw or undercooked fish
 - People can develop mature tapeworms in their intestines

How bad can it get?



- · Kill the worms!
 - Cook fish to 63⁰ C for 5 min. OR
 - Freeze at -18⁰ C for 24 hr. (at -18⁰ C, ice cream is frozen solid)



Symptoms in people

- · Most people have no or mild symptoms:
 - Fatigue

- Weight loss
- Diarrhea
- Vomiting
- Dizziness
- Itchy anus
- Massive infection may cause:
 - Numbness of extremities
- Additional symptoms may include:
 - Loss of appetite
 - Paleness
 - Shortness of breath
 - Weakness
 - Confusion

Safe for pets?

- NOT RAW! Cook or freeze it first
 - These worms can survive and grow in dog intestines



What causes it?

- A tapeworm called Diphyllobothrium
- · Commonly known as broad fish tapeworm
- It can grow to 9 m (30 feet) in length in people's intestines

Giant Liver Fluke

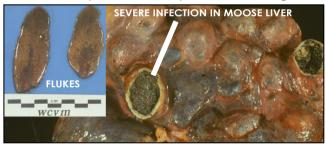


Commonly infected wildlife



Is this animal infected?

- · Animals rarely show external signs
- Livers may by swollen & lumpy (see photo)
- Purple-gray, flat, oval shaped worms (fluke) may be seen in the liver
- Worms vary in size from 1.5 to 3 cm wide and 3 to 8 cm long
 - Some reports claim up to 10 cm long!



Can I get it?

- No
 - Liver flukes do NOT affect the meat

How bad can it get?



- · The meat of infected animals can be eaten
 - BUT
 - · Discard the infected liver
 - · Infected liver is unappetizing

Symptoms in people

· None - people are not at risk

Safe for pets?

Yes



What causes it?

 A flatworm (fluke) called Fascioloides magna



Hydatid Disease

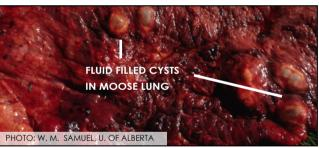


Commonly infected wildlife



Is this animal infected?

- Adult worms live and grow in infected dog and wild canine (wolf & coyote) intestines
- Affected cervids often have large fluidfilled cysts in the lungs or liver - these cysts are NOT infectious to people



Can I get it?

- YES! Dogs and wild canines eat cysts in cervid lungs & liver, and worms mature
- The worms release eggs in the dog & wild canine feces, and eggs stick to their fur
- The shed eggs can infect people

How bad can it get?



- When handling live canines, their feces, pelts or carcasses:
 - Wear disposable gloves
 - Practise good hygiene
 - WASH YOUR HANDS!
 - Disinfect your work space



Symptoms in people

- Severity of symptoms depends on if and where the juvenile worms form cysts:
 - Brain Death
 - Lungs

 Breathing difficulties
 - Abdomen

 Liver damage
- Consult your doctor if you have health concerns after handling wolf or coyote carcasses

Safe for pets?

- NO!
 - Cysts found in cervids can infect pet dogs
 - Once infected, pet dogs can be a source of infection to you and your family
- DO NOT ALLOW dogs access to lungs and liver from cervids

What causes it?

 The tapeworms Echinococcus granulosus and Echinococcus multilocularis cause hydatid disease

Leptospirosis

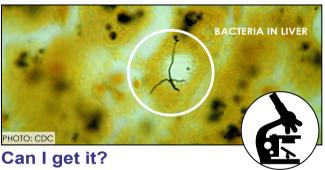


Commonly infected wildlife



Is this animal infected?

- Infection is believed to be uncommon
- · Most infected animals have no symptoms



- · YES!
 - Contact with:
 - · Urine or tissues of infected animals
 - Water, soil or vegetation contaminated by infected urine
 - Consumption of:
 - Food or drinking water contaminated by infected urine

How bad can it get?



- · When handling rodents (including beavers) & raccoons:
 - Wear disposable gloves
 - Wash your hands afterwards
- · Clean cuts or wounds with soap and water
- · Wear boots when wading in water



Symptoms in people

- Most people will not have symptoms
- If symptoms do occur, they can include:
 - High fever, severe headache, chills, muscle aches, and vomiting
- Other symptoms can include:
 - Jaundice (vellow skin and eyes)
 - Red eyes
 - Abdominal pain, diarrhea, rash
- If untreated, symptoms can include:
 - Kidney damage, liver failure, breathing problems, headache, stiff neck
- · Fatalities are rare

Safe for pets?

- · In severe cases, pets can die from leptospirosis
- · Pets can also transfer the bacteria to you
- Talk to your veterinarian about vaccines

What causes it?

· Bacteria called Leptospira



Moose Measles



Commonly infected wildlife



Is this animal infected?

- Adult worms live & grow in the intestines of infected carnivores
- Affected herbivores will have small white cysts, usually in muscle and connective tissue
 - Animal may have few or many cysts



Can I get it?

- No
 - The cysts contain juvenile worms that do NOT infect people

How bad can it get?

- The meat of infected animals can be eaten
- Cysts can be trimmed out or killed by:
 - Normal cooking temperatures
 OR
 - Freezing
- Cysts can look unappetizing
 - Affected meat may be more acceptable if processed as ground meat



Symptoms in people

• None - people are not at risk

Safe for pets?

- Not raw
 - Cysts in fresh, unfrozen meat can infect pet dogs
 - Freeze the meat to kill the cysts



What causes it?

• The tapeworm Taenia ovis krabbei

Orf (Contagious Ecthyma)



Commonly infected wildlife



Is this animal infected?

- Infected animals have obvious single or multiple crusty lumps, usually on their lips
- Young animals are more likely to be affected & may have difficulty nursing
- · Lesions can also occur on the:
 - Face
- Inside the mouth
- Udder
- Above the hooves



Can I get it?

- Yes, by contacting affected skin
 - Especially if you have cuts on your skin

How bad can it get?





May require medical attention & treatment

- · Wear disposable gloves
- · Practise good hygiene
 - Wash your hands
 - Wash your clothes
- · Trim away affected tissue
- Avoid contact between affected tissue and edible meat





Symptoms in people

- Red skin lesion(s) on the hand, arm or face
- Swollen, painful lymph nodes
- · Mild fever
- Consult with your doctor for proper diagnosis and treatment
- Skin lesions usually go away within 6 weeks without scarring

Safe for pets?

Yes



What causes it?

 A parapox-virus that infects both wild and domestic sheep and goats

Papillomas (Warts)



Commonly infected wildlife





Is this animal infected?

- Affected animals have hairless growths on their skin
- · These growths are:
 - Variable in color, texture, number & size (from dime to baseball)
 - Often found around the eyes & neck, but may also be on the body or legs



Can I get it?

- No
 - People cannot get this type of wart

How bad can it get?



No risk to people

- Trim away affected tissue it is unappetizing and should not be eaten
 - Once affected tissue has been trimmed away, the meat can be cooked and eaten

Symptoms in people

· None - people are not at risk

Safe for pets?

- Yes
 - After trimming away affected tissue

*

What causes it?

A virus in the Papillomavirus group



Commonly infected wildlife



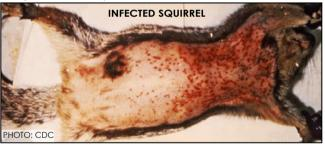






Is this animal infected?

- · Disease outbreaks in wildlife are rare
- Signs during outbreaks in rodents include:
 - Swollen and / or rotting lymph nodes
 - Multiple red spots on skin / organs (see photo below)



Can I get it?

- · YES!
 - Being bitten by an infected rodent flea
 - Contact with abscesses on infected animals
 - Through bites and scratches
 - Inhaling infectious airborne droplets (rare)

How bad can it get?



Risk

- Avoid rodents
- Prevent flea bites by wearing:
 - Long sleeved clothing & disposable gloves
- · Do not consume infected animals
- · Wear a proper filter mask
- · Wash puncture wounds and scratches with soap and water





Symptoms in people

- Bubonic form (flea bite)
 - Fever and general illness
 - Swollen / painful / hot lymph nodes
 - Tissue swelling around the flea bite
- · Septicemic (in blood) or pneumonic (in lungs) form
 - Fever & signs of shock
 - Breathing problems, including cough
 - Excessive bleeding
 - Death

Safe for pets?

- NO!
 - Carnivores may be infected when they eat infected tissues
 - Once infected, pets can potentially cause illness to you or your family

What causes it?

- · Bacteria called Yersinia pestis
- · It is primarily a flea-transmitted disease





Commonly infected wildlife





Is this animal infected?

- Rabies can occur in any mammal
 e.g. bats (western Canada) and skunks (prairies)
- Affected animals may be found dead, be weak, or show unusual behaviour
 -Behaviour changes are not always obvious



Can I get it?

- · YES!
 - From the bite or scratch of an infected animal
 - From saliva of infected animals that touches your eyes, nose, mouth, or skin wounds

How bad can it get?



- Any animal that shows unusual behaviour should not be approached
 - DO NOT TOUCH!
 - Contact the local wildlife agency or Public Health Unit

Symptoms in people

- RABIES IS FATAL once symptoms appear
- Rabies can be prevented if treatment is given before symptoms appear
- Symptoms can take a long time to develop and may include:
 - Pain, tingling or itching near exposure site

If bitten or scratched by a wild animal:

- Clean & flush wound with soap and water
- Seek medical attention immediately
- Report bites according to provincial and territorial guidelines

Safe for pets?

- NO!
- Talk to your veterinarian about vaccines



What causes it?

A virus of the family Rhabdoviridae
 Rabies testing requires brain tissue avoid head shots to kill suspect animals

Ringworm



Commonly infected wildlife



Is this animal infected?

- Affected animals have areas of thickened skin with hair loss over the head or legs
- · Skin may be red
- · Hair easily breaks away
- · Lesions can be itchy



Can I get it?

- Yes, by touching the skin & hair of infected animals
 - Note: some types of ringworm may be less contagious than others

How bad can it get?



Beware: May require medical attention

- · Wear disposable gloves
- · Wash your hands
- · Disinfect your work space
- Avoid contact between affected skin / hair and edible meat
- WARNING:
 - Once infected, you can transmit ringworm to your family

Symptoms in people

- · Skin lesions are:
 - Red, circular, and spread outwards
 - Vary from dry and scaly to moist and crusty
 - Often have a central healed area surrounded by a "ring" of infection
- Can be itchy

Safe for pets?

- No
 - Once infected, pets can be a source of infection to you and your family



What causes it?

 Fungi that grow in the soil, on people and on animals (e.g., Microsporum canis, Trichophyton verrucosum)



Sarcocystis



Commonly infected wildlife



Is this animal infected?

- Affected birds have cream-colored cysts that are longer than they are wide in breast, heart and leg muscle
 - Cysts resemble rice grains, and can be several mm (1/4 inch) long
 - Cysts feel gritty when cut with a knife



Can I get it?

• No

How bad can it get?



- Scientists recommend that people and pets do not eat heavily infected meat
- Heavily infected carcasses are unappetizing
- The parasite can be killed by cooking



Symptoms in people

· No known risk to people

Safe for pets?

- Not raw
 - Carnivores shed eggs in their feces, which then become infectious to birds



 Pets may play a role in transmission of sarcocystis to birds

What causes it?

- Protozoan parasite called Sarcocystis rileyi
- Sarcocystis is found around the world in many types of animals, including deer, moose, caribou, elk, seals and domestic livestock

Sarcoptic Mange



Commonly infected wildlife



Is the animal infected?

- Affected animals show varying degrees of hairloss, usually on the legs & tail but over most of the body in severe cases
- · Some animals may have thickened skin
- Badly affected animals are in poor body condition
 - Animal may be weak & fearless of people



Can I get it?

- · Yes, but the risk appears to be low
 - Infections are rare and short-lived

How bad can it get?





Itchy, but rare and short lived; can be treated

- · Wear disposable gloves
- Disinfect the work space after skinning / handling infected animals
- · Wash your hands
- · Wear long-sleeved clothing
- Shower and wash your clothing after handling wildlife

Symptoms in people

- Skin redness & rashes may be extremely irritating
- It can be treated seek medical attention to:
 - Ensure it is not human mange (which can be more difficult to treat)
 - Treat the infection so you don't transmit it to your pets

Safe for pets?

- No
 - This is a skin disease of pet dogs and wild canines
 - Mange can be transferred to pets from infected animals by direct contact

What causes it?

- Parasitic mites called Sarcoptes scabiei
- · Mites are related to spiders and ticks



Seroma (Hydrocyst)



Commonly infected wildlife



Is the animal infected?

- Yellow or reddish clear fluid under the skin or within muscle
- Can be very large (football-sized), and contain more than a gallon of fluid
 - Often present between the front legs
 - Can cause animal difficulty in moving
 - Affected individuals may be easier prey



Can I get it?

NO! Seromas are NOT infectious

How bad can it get?



- Trim away affected tissue it is unappetizing and should not be eaten
 - Once affected tissue has been trimmed away, the meat can be cooked and eaten
 - Any meat surrounding a seroma is safe to eat
- Always practice good hygiene by washing your hands after handling any wild animal

Symptoms in people

- · None people are not at risk
- The fluid inside a seroma is not dangerous to human health

Safe for pets?

- Yes
 - After trimming away affected tissue



What causes it?

- · Localized soft-tissue injury
 - They are not caused by an infection
 - They do not contain "pus"
- Fluid (blood serum) seeps from tiny ruptured blood vessels in injured areas
 - Fluid accumulates, often under the skin, and drains away after some time

Trichinellosis



Commonly infected wildlife



Is this animal infected?

- Wild animals rarely show signs of disease
- Always assume bear and cougar meat is infected



- YES!
 - By eating undercooked bear or cougar meat infected with the Trichinella worm
- You cannot get it from an infected person

How bad can it get?



No or mild symptoms most common; can be fatal

- DO NOT EAT RAW MEAT
- · Kill the worms!
 - Cook meat thoroughly
 - Heat to at least 77⁰ C
- Worms are not killed by
 - Smoking Curing
 - Microwaving Drying
 - Freezing



Symptoms in people

- · Variable, but may include:
 - Nausea / Vomiting Fatigue
 - Diarrhea Aching Joints
 - Fever Eye Swelling
 - Stomach Pain Muscle Pain
- May be FATAL if the worms interfere with the heart, diaphragm, lungs or brain
- Consult with your doctor if you have any of the above symptoms for up to 8 weeks after eating wild bear or cougar meat

Safe for pets?

• NOT RAW! Cook it first

What causes it?

 A roundworm called *Trichinella*, found in the muscles of infected animals

Tuberculosis

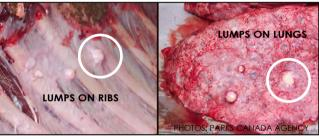


Commonly infected wildlife



Is this animal infected?

- This is a rare, slowly worsening disease
- Affected animals may have no signs or be in poor body condition
- Small, multiple, round gritty lumps in lymph nodes and on lungs & rib cage are typical



Can I get it?

- · YES!
 - Inhaling bacteria from: open wounds, fluids from the mouth and nose, or feces of an infected animal
 - Directly through breaks in the skin (rare)

How bad can it get?



- If you see multiple pale (tan or yellow) rounded lumps on lungs, rib cage or internal organs in bison or cervids:
 - STOP HANDLING THE ANIMAL
 - Wash your hands
 - Wear a proper filter mask
 - Contact the local wildlife agency or Public Health Unit



Symptoms in people

- Dependent on where lesions are located
- Lungs
 - Prolonged illness with fever, cough, night sweats, weight loss
 - Occasionally will cough up blood
- Intestines
 - Stomach pain
 - Diarrhea
- · Symptoms get worse with time
- Untreated disease can be FATAL
- · Immunosuppressed people are at a higher risk

Safe for pets?

• NO!

What causes it?

 Bacteria called Mycobacterium bovis in wood bison and Mycobacterium avium in birds

51



Commonly infected wildlife



Is this animal infected?

- Affected animals may be very sick or dead & in good body condition
- · An enlarged liver or spleen is common
- Tiny pale spots & thin white strands of material may be seen on the organs



Can I get it?

- · YES!
 - Bites or scratches from infected wildlife
 - Contact with meat, water, feces, urine or body parts of infected animals
 - Breathing in dust from pelts and paws

How bad can it get?



Spread by Insect Bites, Eating It or Breathing It In

- Take precautions, avoid tick bites!
 - Wear long sleeved clothing
 - Use insect repellents
 - Inspect yourself for, and remove, all ticks
- Handle animals found dead near human water sources with caution and report to the local wildlife agency
- When handling, dressing or skinning any wild animal
 - Wear disposable gloves
 - Wash hands well afterwards
- Cook beaver, hare & rabbit meat before eating it



Symptoms in people

- Symptoms appear up to 14 days after infection:
 - Fever Headache
 - Muscle pain Chills
 - Swollen, painful lymph nodes
 - Ulcer at the site of tick bite or animal contact
 - Other symptoms can occur but are rare

Safe for pets?

- NOT RAW!
 - Dogs and cats can die from tularemia



What causes it?

• Bacteria called Francisella tularensis

Index by Animal

L B Lvnx 36 Bat 38 Bear 15, 30, 48 Beaver 28, 52 Birds 42, 50 Marten 36 Bison 18.50 Mink 36 Bobcat 36 Mosauito 10 Musk-rat 52 C R Canine 26, 30, 44 Cervids 18, 20, Rabbit 52 24, 26, 30, Raccoon 15, 28 34.50 Rodents 14, 28, 36 Cougar 30, 48 S D Sheep 30, 32 Deer 28 Squirrels 36 Ducks 42 F Tick 10, 52 Fish 16, 22 Flea 10, 36 G Goat 32 Canine: H · Coyote, Dog, Fox, Wolf Hare 52 Cervid:

· Caribou, Deer, Elk, Moose

Index by Disease

A	Ehrlichiosis 10	Plague 36
Anisakiasis 16	F	R
Anthrax 18 Avian Influenza - Bird Flu	Filarial Worms 15	Rabies 38 Raccoon Roundworm 15
В	Giant Liver Fluke	Ringworm 40
Babesiosis 10 Baylisascaris - Raccoon	24 Giardiasis - Beaver Fever	Rocky Mountain Spotted Fever 10
Roundworm Beaver Fever 12	Н	S
Bird Flu 14	Hantavirus 14	Salmonella 8
C	Hydatid Disease 26	Sarcocystis 42 Sarcoptic Mange
Chronic Wasting Disease 20	Hydrocyst - Seromas	44 Seroma 46
Contagious Ecthyma	L	T
- Orf Cryptosporidiosis	Leptospirosis 28 Lyme Disease 10	Toxoplasmosis 8 Trichinellosis 48 Tuberculosis 50
. —	M	Tularemia 52
D	Moose Measles	\mathbf{W}
Diphyllobothriasis 22	30	Warts
Dirofilaria	0	- Papillomas West Nile Virus
- Filarial Worm	Orf 32	10
E	P	

Papillomas 34

E-coli 8

15

In British Columbia, contact:

British Columbia Centre for Disease Control (BCCDC) www.bccdc.ca

Ministry of Environment (MOE) www.env.gov.bc.ca/main/prgs/regions.htm

Provincial Wildlife Veterinarian (250) 953-4285

BC Nurseline & BC Health Guide

Anywhere in British Columbia, dial: 8-1-1 BCHealthGuide OnLine at: www.HealthLinkBC.ca

Public Health Units www.health.gov.bc.ca/socsec

Manual of Common Diseases and Parasites of Wildlife in Northern British Columbia www.unbc.ca/nlui/wildlife_diseases_bc/index.htm

In Alberta, contact:

Alberta Healthlink www.healthlinkalberta.ca

Fish and Wildlife Division

www.srd.alberta.ca/ManagingPrograms/ FishWildlifeManagement/Default.aspx Call 310-0000, ask for closest Fish and Wildlife office

Provincial Wildlife Disease Specialist (780) 427-3462

Wildlife Diseases

www.srd.alberta.ca/BioDiversityStewardship/WildlifeDiseases/

Alberta Tourism, Parks and Recreation http://tpr.alberta.ca/parks/

Alberta Agriculture and Rural Development: Ropin' the Web www.agric.gov.ab.ca/app21/rtw/index.jsp

In Saskatchewan, contact:

Saskatchewan Wildlife

www.environment.gov.sk.ca/wildlife Call 1-800-567-4224 for closest field offices or go to www.environment.gov.sk.ca/fieldoffices

Provincial Wildlife Health Specialist (306) 787-5079

Saskatchewan Health Line 1-877-800-0002

Public Health Units
www.health.gov.sk.ca/public-health-offices

In Manitoba, contact:

Manitoba Health

www.manitoba.ca/health/publichealth/environmentalhealth/index.html

Public Health Offices
www.manitoba.ca/health/publichealth/offices.html

Health Links-Info Santé 1-888-315-9257

Manitoba Agriculture, Food and Rural Initiatives www.manitoba.ca/agriculture/index.html

Manitoba Conservation
www.manitoba.ca/conservation/index html

In Yukon, contact:

Environment Yukon

www.environmentyukon.gov.yk.ca/ Email: environment.yukon@gov.yt.ca (867) 667-5652

Residents outside Whitehorse, 1-800-661-0408 local 5652

Research and Design: Tyler Stitt DVM • MPH&TM

Government of Alberta





Saskatchewan Ministry of **Environment**



Saskatchewan Ministry of Health













9









Unless otherwise noted, all photos provided by the CCWHC photo archive